XC-Series, Cordless Hydraulic Pump



▼ Shown: **XC-1201**



- Lightweight design with integrated handle and carrying strap for portability
- Bladder reservoir prevents contamination and allows pump usage in any position
- Powerful ½ horsepower motor and 28-volt Lithium-Ion battery deliver exceptional speed and run time
- High-strength fiberglass reinforced composite shroud for superior durability in demanding job site environments
- Cordless technology eliminates tripping hazards found in other electric or air powered pumps
- Available in both single-acting and double-acting valve configurations



Performance of a **Powered Pump** Portability of a Hand Pump



GA45GC Gauge Adaptor

Protect yourself from system overloading by simply ordering one part number for a pre-assembled gauge,

adaptor block and coupler.

Page:



Battery packs contain no cadmium, so they are environmentally friendly. Enerpac encourages recycling.



28-Volt Battery

The XC-28V with Lithium-Ion technology for maximum battery performance.



Battery Charger

1-hour quick charger.

XC-115VC 115 VAC XC-230VC 230 VAC



Hvdraulic Swivel Connector

Customer installed swivel connector for optimal orientation of the hydraulic hose.

Order model number 1)

XSC₁

1) Accessories must be ordered separately.

Power and simplicity for the toughest jobs.

Cordless Hydraulic Pump

XC-Series Cordless Hydraulic Pump

The XC-Series cordless pump is ideal for jobs that require a combination of portability, speed, and safety. These cordless pumps are perfect for remote locations without access to power, but also indoors where trip hazards, ergonomics or size is a concern. The XC-Series cordless pump is compatible with all Enerpac hydraulic tools and small to medium sized cylinders.

The Lithium-Ion battery provides superior run time, even under extreme job site conditions.*

- 279 cuts of 3/8 inch reinforcing bar using the WHC-750 Cutter
- 112 lifts with the WR-5 Spreader
- 44 splits on 1-inch, grade 8 nuts using the NC-3241 Nut Splitter
- 28 lifts of an RC-104

The XC-Series cordless pump is CSA and CE compliant.

*Actual number of cycles per charge will vary depending on condition of tool, battery and ambient conditions.

Battery life with double-acting tools is approximately 75% of that for comparable, single-acting tools.



XC Series



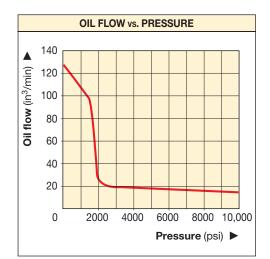
Reservoir Capacity:

60-120 in³

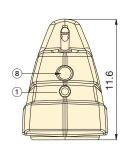
Flow at Rated Pressure: 15 in³/min.

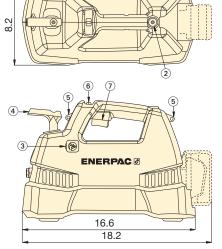
Maximum Operating Pressure:

10,000 psi



- 1) Outlet "Advance" Port
- (2) Oil Fill (must use funnel)
- ③ User-Adjustable Relief Valve Access Port
- (4) Directional Control Valve
- 5 Shoulder Strap Connection Points
- 6 Safety Lock Feature
- On/Off Switch
- 8 Inlet "Retract" Port (double-acting models only)





Oil Capacity	Model Number	Outp	ut Flow	Rate	Valve Function	Charger Voltage	Weight
		(in³/min)				, and the second	
(in³)		No Load	2000 psi	10,000 psi		(VAC)	(lbs)
60	XC-1201MB	125	30	15	3-way, 2-pos.	115	21.9
120	XC-1202MB	125	30	15			23.8
60	XC-1201ME	125	30	15	3-way, 2-pos.	230	21.9
120	XC-1202ME	125	30	15			23.8
60	XC-1201M*	125	30	15	3-way, 2-pos.	-	21.9
120	XC-1202M*	125	30	15			23.8
60	XC-1401MB	125	30	15	4-way, 3-pos.	115	22.3
120	XC-1402MB	125	30	15			24.2
60	XC-1401ME	125	30	15	4-way, 3-pos.	230	22.3
120	XC-1402ME	125	30	15			24.2
60	XC-1401M*	125	30	15	4-way, 3-pos.	ı	22.3
120	XC-1402M*	125	30	15			24.2

^{*} Batteries and charger not included.

